



Model 8032

KYORITSU

Durable Holdall &





Model KSLP5 (Model 7132)

7098 Distribution board test leads(1 set) for Loop/PSC/RCD testing

7099 Moulded plug test leads(1 set) for Loop and RCD testing at sockets

7025 Lead for insulation and continuity testing 7109 Earth resistance test leads(1 set

KSLP5 external earth probe 8032 auxiliary earth spikes 8210 IrDA Adaptor

Durable Holdall Battery 8 x 1.5V R6 or LR

Instruction Manual

The top of the range KEW6015 can perform TEN separate test functions and provides all the test functions generally required to verify the safety of electrical installations in full compliance with IEC61557.

The KEW6015 can store test results in its on-board memory for later downloading to a computer or printer. Data can be downloaded via the Infra Red Communication Port(IRDA Port). The KEW6015 is software driven and

guides the user through the test unctions required making the instrument very easy to use.

It's numerous features include the ability to conduct 3 or 4 wire earth resistance tests, D-Lok technology to prevent tripping of most passive type RCD's when loop testing and mains voltage and frequency

measurement.

Live circuit and wiring connection check LED's

Features

D-Lok technology on loop test range On-board memory to store

test results Downloading of data via IRDA port Auto power off

Back lit display

Polarity switch Continuity Auto-null

Auto ramp and auto test on

RCD ranges Designed to IP54 Rating Complies with IEC61557

Continuity Tester Insulation Tester

Loop Impedance Tester

RCD Tester

PSC Tester

Fault Current Tester

Earth Resistance Tester

Phase Rotation Tester Mains Frequency Measuremen

Mains Voltage Measurement



Rated Voltage 230V + 10% 15% (20/200/2000

400V + 10% 15% (200/2000

Voltage Measuring Range 100-260V

100-440V (200/2000 .200A)

Nominal Test Curren

Base Accuracy

20 range ± (3%rdg+8dgt)200 range ± (3%rdg+8dgt

2000 range ± (3%rdg+8dgt)

Rated Voltage 230V + 10% 15% (20/200/2000

400V + 10% 15% (200 A)

PSC Ranges 200/2000A/20kA

Accuracy

PSC accuracy derived from measured loop impedance

Rated Voltage 230V + 10% 15%

: 10.30.100.300.500.1000mA

Trip Current Settings

RCD x 1/2 : 10.30.100.300.500.1000m/

: 10,30,100mA

Trip Current Duration

RCD x 1/2 x 1 · x DC: 1000ms

RCD x 5,DC (500 and x 1 1000mA):200ms

Safety Standard IEC 61010-1 CAT. 300V

Pollution degree 2

Withstand Voltage 3700V AC for one minute

Power Source 8 x 1.5V R6P

Dimensions 186(L) x 167(W) x 89(D)mm

Weight 980g approx including batteries

RCD x DC : 10.30.100.300.500mA

RCD x Ramp: 10.30.100.300.500mA

RCD x1

RCD x5

Impedance Range 20/200/2000

15mA (200/2000) 3A (20





Measuring Ranges

20/200 Autoranging

Open Circuit Voltage > 4V

Short Circuit Current > 200mA DC

Accracy ± (3%rdg+3dgt)

Measuring Ranges

20/200M Autoranging

Test Voltage 500V DC

Output Voltage on Open Circuit 570V DC ± 6%

Rated Current > 1mA

Accuracy ± (3%rdg+3dgt)

Rated Voltage 230V AC ± 10%@ 50Hz

Voltage Measuring Range 100-250V @ 50Hz

range) 15mA (2000 range)

Accuracy

20 range ± (3%rdg+8dgt)2000 range ± (3%rdg+8dg

Rated Voltage 230V AC ± 10%@ 50Hz

Trip Current Settings

RCD x 1/2:5.15.50.150.250mA

RCD x 1 : 10.30.100.300.500m/

Trip Current Duration RCD x 1/2 x 1 : 2000ms

RCD fast :40ms

Accuracy

Trip Current ± 3% of test current at 230V

Trip time ± (3%rda+3dat)

Safety Standard IEC 61010-1 CAT. 300V

Pollution degree 2

Withstand Voltage 3700V AC for one minute

Power Source 8 x 1 5V R6P

Dimensions $175(L) \times 115(W) \times 86(D)mm$

Weight 780g approx including batteries

CE Marking:signifies conformance to

(89/336/EEC, 92/31/EEC, 93/68/EEC)

and Low Voltage directive

(73/23/EEC, 93/68/EEC)

8205 KEW Demonstration Kit

EMC directive

RCD fast : 150mA

Impedance Ranges 20/2000





20/200/2000 Autoranging

Open Circuit Voltage > 6V

Short Circuit Current > 200mA DC

Accuracy ± (1.5%rdg+3dgt)

Measuring Ranges

20/200M Autoranging

Test Voltages 250V.500V and 1000V DC

Output Voltage on Open Circuit





20/200/2000 Autoranging Open Circuit Voltage > 6

Short Circuit Current > 200mA DC

Measuring Ranges

250\/+40%-0% 500\/+30%-0% 1000\/+20%-0% Rated Current > 1mA Accuracy ± (1.5%rdg+3dgt)

Rated Voltage 230V AC + 10% 15%@ 50Hz Voltage Measuring Range 100-250V AC @ 50Hz

Impedance Ranges 20/200/2000 Nominal Test Current Impedance Range 20/200/2000 3A(20 range),15mA(200 range),15mA(2000 range) Nominal Test Current Accuracy range ± (3%rdg+4dgt) 200 range ± (3%rdg+8dgt

2000 range ± (3%rdg+4dgt) Rated Voltage 230V AC + 10% 15%@50Hz PSC Ranges 200A,2000A and 20kA

Accuracy PSC accuracy derived from measured loop impedance specification and measured voltage specification

RCD Testing Rated Voltage 230V AC + 10% 15%@ 50Hz Trip Current Settings

RCD x 1/2: 10,30,100,300,500,1000mA RCD x1 : 10,30,100,300,500,1000mA RCD x5 : 10,30,100,300mA

(on x 5 range max current 1A) Trip Current Duration RCD x 1/2 x 1 · 2000ms RCD fast : 50ms

Accuracy Trip current + 10%-0% of test current at 230V Trip time ± (1%rda+3dat)

Safety Standard IEC 61010-1 CAT. 300V

Pollution degree 2 Withstand Voltage 3700V AC for one minute

Power Source 8 x 1.5V R6P Dimensions 130(L) x 183(W) x 100(D)mm Weight 1000g approx including batteries

KEW Demonstration Kit is also available from Kyoritsu to help customers with sales promotion and user training. This single unit can be used to give a demonstration of how to use the Insulation/Continuity, Loop and RCD(ELCB) testers. For more

datails contact the overseas sales

department of KYORITSU

Accuracy ± (1.5%rdg+3dgt) 20/200/2000M Autoranging

Test Voltages 250V.500Vand 1000V DC Output Voltage on Open Circuit 250V+20%-0% 500V+20%-0% 1000V+20%-0% Accuracy 0~100M ± (2%rdg + 3dgt) 100M ~ 2000M ± (2%rdg + 4dgt)

Rated Voltage:230VAC ± 10%@ 50Hz

oltage Measuring Range 100-250V AC @ 50Hz 5A(20 range) 1.2A(200 range) 1.2A(2000 range) Test Period 1/2 cycle(10ms) Base Accuracy

20 range ± (3%rdg+5dgt) Rated Voltage 230VAC ± 10%@ 50Hz

PSC Range 2000A and 20kA Accuracy PSC accuracy derived from measured loop impedance

specification and measured voltage specification Rated Voltage 230VAC ± 10%@ 50Hz

Trip Current Settings RCD x 1/2:10,30,100,300,500mA RCD x 1 : 10,30,100,300,500mA RCD x 5 : 10.30.100.300.500mA Trip Current Duration RCD x 1/2 x 1:2000ms

RCD x 5:200ms fast trip 50ms Accuracy Trip current + 10%-0% of test current at 230V Trip time ± (2%rdq+3dqt)

Rated Voltage 230V AC ± 10% @ 50Hz

Fault Current Ranges 2000A and 20kA Nominal Test Current 1.2A (2000A) 25A (20kA) Fault Current Accuracy

ault Current accuracy derived from measured loop impedance specification and measured voltage specification

Ranges 20 200 2000

Output Voltage 70V peak to peak square wave Frequency 720Hz ± 5% Accuracy 20 (± 2%rdg + 5dgt) 200/2000 (± 2%rdg + 3dgt)

Safety Standard IEC 61010-1 CAT. 300V

Pollution degree 2 Withstand Voltage 3700V AC for one minute Power Source 8 x 1.5V R6 or LR6

Dimensions $105(L) \times 210(W) \times 240(D)mm$ Weight 1924g approx including batteries

The contents of this catalogue may be subject to change without notice.

DISTRIBUTOR

!\ Safety Warnings



Please read the "Safety Warnings" in the instruction manual supplied with the instrument thoroughly and

Failure to follow the safety rules can cause fire, trouble, electrical shock, etc. Therefore make sure to operate

the instrument on a correct power supply and voltage rating marked on each instrument.

KYORITSU ELECTRICAL INSTRUMENTS WORKS. LTD. No.5-20 Nakane 2-chome, Meguro-ku, Tokyo, 152-0031 Japan

Phone:81-3-3723-0131 Fax:81-3-3723-0152 URL: http://www.kew-ltd.co.jp E-Mail:info@kew-ltd.co.ip ® Factories: Uwajima & Ehime

03.01F PRINTED IN JAPAN

Quality and reliability is our tradition.





KEW Multifunction Tester





Provide Basic, Medium & Sophisticated MFT series. Fully meet with the needs of convenient and fast installation works.

World top-ranking MFT's with the latest standards and regulations.

KYORITSU ELECTRICAL INSTRUMENTS WORKS, LTD.





6050







KEW COMBITESTER MODEL 6050 is New Low Cost 3 in 1 MFT with Memory and Download Results to PC!

Features

Kew CombiTester provides the ultimate in Microprocessor technology offering Loop and RCD tests with a comprehensive memory and downloading test results. LOOP Impedance 200/2000 Ohm range measurement is carried out using a test current of 15mA. This current will not trip RCD's rated at 30mA or greater. High resolution for low Loop on 20 ohm range. Direct reading of Prospective Short Circuit Current (PSC) and earth fault current. RCD tests at 0 and 180 degree phase angle switch permits quick tests and consistent readings.

Accessories Moulded plug test leads

 ϵ

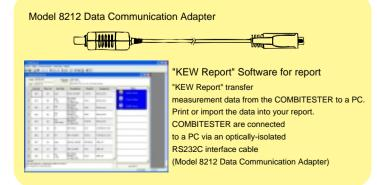


IEC 61010-1 CAT. 300V

Model 7123(AU)Australian plug Model 7124(UK)British plug(13A) Model 7125(EU)European SHUKO plug Model 7126(SA)South African plug

Optional Accessory Model 7121(Distribution board test leads)






Impedance (resolution of 0.01 Ohm) Test of a large kind of RCD's. Standard, Selective, AC and A (DC sensitive breakers) Constant current source circuitry ensures that a fluctuating mains voltage does not affect the accuracy of readings. RCD Ramp test in order to indicate the actual tripping current of RCD. Contact Voltage Reading (UC). with two selectable contact voltage limits (50 and 25v). Visual indication of correct wiring status and automatic lock-out if test resistors overheats. Designed to IEC 61010-1, IEC61557 and high protection degree IP54.

Moulded plug test leads(1 set) for Loop and RCD testing at socket Pouch for Test Leads Shoulder Strap Battery 8 x 1.5V R6P Instruction Manual 7121 Distribution board test leads(1 set) 8212 Data Communication Adapter (including Software "Kew Report")

Loop Impedance Tester **RCD** Tester PSC Tester



(E IEC 61010-1 CAT. 300V

KAMP10 Moulded plug test leads(1 set) for Loop and RCD testing at sockets

7025 Lead for insulation and continuity testing Pouch for Test Leads

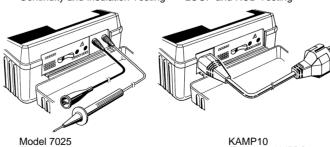
Shoulder Strap, Shoulder Pad Battery 8 x 1.5V R6P

Instruction Manual

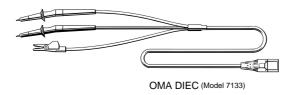
OMA DIEC Distribution board or lighting circu test leads(1 set) for LOOP and RCD testing

Accessories

Continuity and Insulation Testing LOOP and RCD Testing



Optional Accessory



The Model 6010A is an advanced multifunction tester that can perform all the testing required by IEC 364-6-61 with a single instrument. It can be used to test insulation resistance, continuity, loop impedance and RCDs(ELCBs), four major test requirement in the electrical testing industry. This four-in-one instrument eliminates the need to carry individual single function testers. Model 6010A is designed to IEC61010-1 and available with CE marking for EMC compliance.

Features

Continuity and Insulation Testing

Live circuit warning LED:

Immediate illumination of a warning lamp if the circuit under test is live

Auto Discharge:

Allows fast and safe discharge of electrical energy stored in capacitive circuits following

testina

Integral overload protection on internal continuity and insulation test circuitry

Autoranging

500V DC test voltage for insulation tests 200 mA short circuit current on continuity ranges

Loop and RCD Testing

Wiring connection check LED's:

Immediate indication if wiring of circuit under test is correct Overheat Protection: Rapid detection of overheating of internal circuitry, display of

warning signal to user and automatic halting of measurement

period following test

+ve or -ve half cycle of

polarised type RCDs

Retains displayed reading for set

waveform can prevent tripping of

Selection of test current from

Supply Voltage Indication: Low Current Loop Impedance Test:

Can display supply voltage value in loop impedance mode Short duration low test current will prevent tripping of many passive RCDs

Continuity Tester

Insulation Tester

Loop Impedance Tester

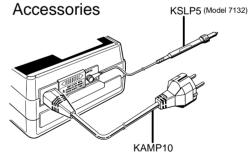
RCD Tester

Auto Data Hold:

Phase Angle Selection:

(Test Leads with IEC Connector)

(EIEC 61010-1 CAT. 300V

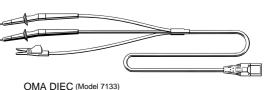


6011A

Model 7122 Test Leads



Optional Accessory



The Model 6011A can perform FIVE separate test functions: insulation. continuity, earth loop impedance, prospective short circuit current and RCD trip testing in full compliance with IEC61557.

It features a triple voltage insulation test at 250V,500V and 1000V and can measure mains voltage when operating in the loop impedance and RCD testing functions. Additional features include a phase angle selector switch for RCD testing. a polarity switch for switching polarity during continuity and insulation tests and a continuity null to facilitate automatic subtraction of test lead resistance from continuity measurements

tests current at 200 /2000 range

Polarity switch for continuity tests Auto-null facility for continuity tests

DC test for DC sensitive RCDs

Earth probe for loop impedance

for Loop and RCD testing at sockets 7122 Lead for insulation and continuity testing

Shoulder Strap

OMA DIEC Distribution board or lighting circuit



Loop Impedance Tester **RCD Tester**

PSC Tester

Features Live circuit and wiring connection check LED's Triple range insulation tests at 250.500 and 1000V Triple range loop and PSC tests 15mA

(No RCD Trip)

Phase angle selection on RCD range

testing on extraneous metalwork

KAMP10 Moulded plug test leads(1 set)

KSLP5 external earth probe Pouch for Test Leads

Battery 8 x 1.5V LR6

test_leads(1 set) for LOOP/PSC/RCD testing