KEW Windows for KEW3128

Installation Manual





KEW 3128

This manual contains instructions how to install the special software "KEW Windows for KEW3128" supplied with MODEL8212USB.

1. Introduction

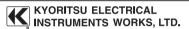
Interface

This instrument is equipped with a USB interface.

Communication method: USB Ver1.1 Following can be done by USB communication.

- · Downloading files in the internal memory of the instrument to a PC.
- Making settings for the instrument via a PC
 Displaying the measured results on a PC as graphs in real-time, and also saving the measured data at the same time
- System Requirements
- OS (Operation System)
 For the supported OS, check the label on the CD case or visit our website
- Display 1024×768 dots, 65536 colors or more
- HDD (Hard-disk space required) 100 Mbyte or more
- .NET Framework (3.5 or more)
- Trademark
- · Windows® is a registered trademark of Microsoft in the United States.

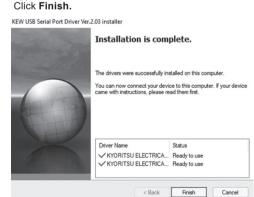
The latest software is available for download from our homepage. <u>www.kew-ltd.co.jp</u>



(3) If the following Security Warning message appears, click Install



(4) Installation completes when the following window appears



The USB driver has been successfully installed.

To restart the interrupted USB driver installation process, right click on the CD drive and click Open. Click and start "kewusbserial200_setup.exe" in the DRIVER folder.

How to un-install the USB driver:

Open the Control panel, click Programs and Features and select

"Windows Driver Package - KYORITSU ELECTRICAL INSTRUMENTS WORKS, LTD. KYORITSU USB Driver Package-Bus".

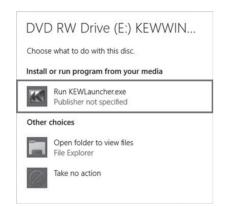
2. Installation of "KEW Windows for KEW3128"

- (1) Followings shall be checked before installing the
- · To prepare your system to install this software, please close all open programs.

 • Be sure NOT to connect the instrument with a USB
- until install is completed.
- Installation shall be done with Administrative right.
- (2) Insert the CD-ROM in your PC's CD drive. Then following pop-up will appear at the upper right on the screen. Left-click on this box.



(3) Click and select "Run KEWLauncher.exe" when the following box appears. If User Account Control dialog box appears. click "Yes"



If neither (2) nor (3) appears, click the CD icon and run

4. Starting KEW Windows for KEW3128

Then the Main Window of "KEW Windows" appears. Select the "KEW3128" and click "Next" or double-click on

Program" ->" KEW"->" KEW Windows".

the "KEW3128" to start the software.

END

Further detailed information is given in the Help.

quits the program.

KYORITSU

Start the software by; 1) clicking the icon for KEW Windows" on the desktop, or 2) clicking" Start" ->"

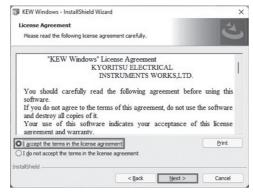
Clicking" Exit" or "x" box at the upper right of the window

KYORITSU

To Model Selection Screen

Real-time
Measurement
Receive data in real-time
display it as graph and save

(4) Read through and understand the License Agreement and click "I accept....", and then click Next.

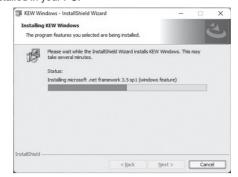


- (5) Click Next after entering the user information and other supplementary information and click Next
- (6) Confirm the information on installation, and then click Install to start installation.
- (7) Click Finish when "InstallShield Wizard Complete" dialog box appears.



MEMO

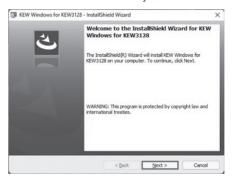
The following box will appear if .NET Framework3.5 is not installed in your PC.



If a message requiring restarting your PC is displayed, click "Yes" and restart your PC.

Run "KEWLauncher.exe" from the CD after restarting the

(8) When the installation wizard completes, subsequent installation initiates automatically. Click "Next".

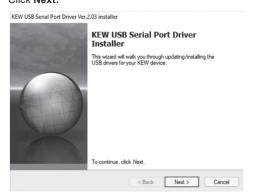


(9) Repeat above step (4) through (7) to install the "KEW Windows for KEW 3128"

How to un-install "KEW Report": Open the Control panel, click Programs and Features and select "KFW Report"

3. USB Driver Installation

(1) When KEW Report has been successfully installed in your computer, the following dialog box appears to start installing the USB driver. Click Next.



(2) Read through and understand the End User License Agreement and click "I accept....", and then click Next.



MEMO

MEMO



KYORITSU ELECTRICAL INSTRUMENTS WORKS, LTD.

2-5-20, Nakane, Meguro-ku, Tokvo, 152-0031 Japan Phone: +81-3-3723-0131 Fax: +81-3-3723-0152 Factory: Ehime, Japan

www.kew-ltd.co.jp

22-07